

www.immunoway.com.cn

VIP Rabbit pAb

CatalogNo: YT4883

Key Features

Host Species • Rabbit	ReactivityHuman,Rat,Mouse,	Applications • IHC,IF,WB,ELISA
MW • 20kD (Observed)	Isotype • IgG	

Recommended Dilution Ratios

WB 1:500-2000 IHC 1:100-1:300 ELISA 1:10000 IF 1:50-200

Storage

Storage*-15°C to -25°C/1 year(Do not lower than -25°C)FormulationLiquid in PBS containing 50% glycerol, 0.5% BSA and 0.02% sodium azide.

Basic Information

Clonality Polyclonal

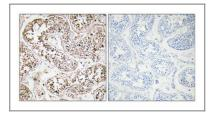
Immunogen Information

Immunogen	The antiserum was produced against synthesized peptide derived from human VIP. AA range:71-120
Specificity	VIP Polyclonal Antibody detects endogenous levels of VIP protein.

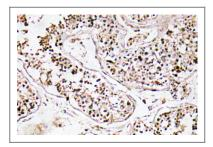
Target Information

Gene name	VIP				
Protein Name	VIP peptides				
	Organism	Gene ID	UniProt ID		
	Human	<u>7432;</u>	<u>P01282;</u>		
	Mouse		<u>P32648;</u>		
Cellular Localization	Secreted.				
Tissue specificity	Pancreatic carcinoma,Pheochromocytoma,Prostate,				
Function	Function:PHM and PHV also cause vasodilation.,Function:VIP causes vasodilation, lowers arterial blood pressure, stimulates myocardial contractility, increases glycogenolysis and relaxes the smooth muscle of trachea, stomach and gall bladder.,online information:Vasoactive intestinal peptide entry,similarity:Belongs to the glucagon family.,				

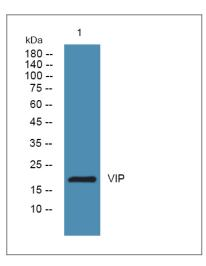
Validation Data



Immunohistochemical analysis of paraffin-embedded Human testis. Antibody was diluted at 1:100(4° overnight). High-pressure and temperature Tris-EDTA,pH8.0 was used for antigen retrieval. Negetive contrl (right) obtaned from antibody was pre-absorbed by immunogen peptide.



Immunohistochemistry analysis of VIP antibody in paraffin-embedded human testis tissue.



Western blot analysis of lysates from PC12 cells, primary antibody was diluted at 1:1000, 4° over night

Contact information

Orders:	order.cn@immunoway.com
Support:	support.cn@immunoway.com
Telephone:	400-8787-807(China)
Website:	http://www.immunoway.com.cn
Address:	2200 Ringwood Ave San Jose, CA 95131 USA



Please scan the QR code to access additional product information: **VIP Rabbit pAb**

For Research Use Only. Not for Use in Diagnostic Procedures.

Antibody | ELISA Kits | Protein | Reagents