

# CD99 (ABT156) Mouse mAb

CatalogNo: YM4792

## **Key Features**

**Host Species** 

Mouse

MW

• 19kD (Calculated) 28kD (Observed) Reactivity
• Human

Hallian

IsotypeIgG1,Kappa

**Applications** 

• IHC,WB,IF,ELISA

#### **Recommended Dilution Ratios**

IHC 1:200-1000 WB 1:500-2000 IF 1:100-500

ELISA 1:1000-5000

#### Storage

Storage\* -15°C to -25°C/1 year(Do not lower than -25°C)

**Formulation** PBS, 50% glycerol, 0.05% Proclin 300, 0.05%BSA

#### **Basic Information**

**Clonality** Monoclonal

Clone Number ABT156

## Immunogen Information

**Immunogen** Synthesized peptide derived from human CD99 AA range: 1-100

**Specificity** The antibody can specifically recognize human CD99 protein.

## | Target Information

Gene name CD99 MIC2 MIC2X MIC2Y

**Protein Name** CD99

Organism Gene ID UniProt ID

Human <u>4267;</u> <u>P14209;</u>

Cellular Localization Membranous

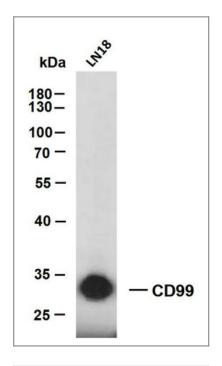
Tissue specificity Membranous

**Function** Function:Involved in T-cell adhesion processes. It is involved in spontaneous rosette

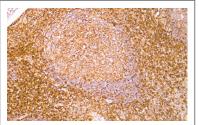
formation with erythrocytes., miscellaneous: The gene encoding for this protein is located in the pseudoautosomal region 1 (PAR1) of X and Y chromosomes., PTM: Extensively O-

glycosylated., similarity: Belongs to the CD99 family.,

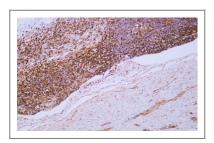
#### **Validation Data**



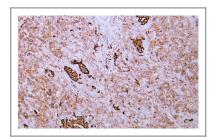
LN18 whole cell lysates were separated by 10% SDS-PAGE, and the membrane was blotted with anti-CD99(ABT156) antibody. The HRP-conjugated Goat anti-Mouse IgG(H+L) antibody was used to detect the antibody. Lane 1: LN18



Human appendix tissue was stained with Anti-CD99 (ABT156) Antibody



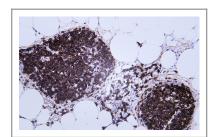
Human appendix tissue was stained with Anti-CD99 (ABT156) Antibody



Human pancreas tissue was stained with Anti-CD99 (ABT156) Antibody



Human thymoma tissue was stained with Anti-CD99 (ABT156) Antibody



Human thymus tissue was stained with Anti-CD99 (ABT156) Antibody

#### | Contact information

Orders: order.cn@immunoway.com Support: support.cn@immunoway.com

Telephone: 400-8787-807(China)

Website: http://www.immunoway.com.cn

Address: 2200 Ringwood Ave San Jose, CA 95131 USA



Please scan the QR code to access additional product information: CD99 (ABT156) Mouse mAb

For Research Use Only. Not for Use in Diagnostic Procedures.

Antibody | ELISA Kits | Protein | Reagents